

# Vermont Migrant Education Program Demographics

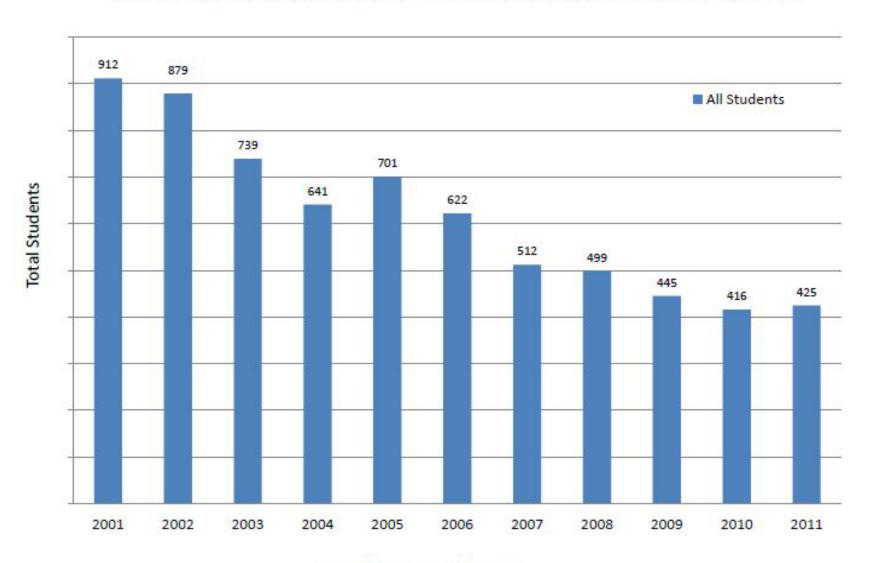




## Vermont Migrant Education Program General Student Population Data

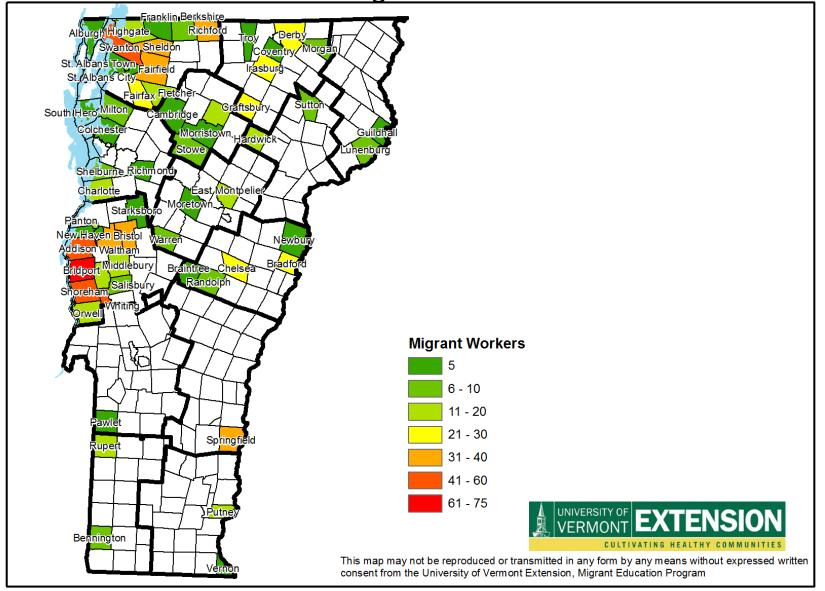
- VT annually serves between 400-500 students statewide
- VT serves 2 different characteristics of students
  - Children of farmworkers PK-12
    - English Speaking students
    - Spanish Speaking students
  - Out of School Youth (OSY) Spanish speaking farmworker youth
- Qualifying Agricultural Work
  - o 90% Dairy farming
  - o 4% Logging
  - o 3% Processing
  - 3% Vegetable & Apples & Greenhouse work
- 55% of VMEP total student population are Spanish speakers

#### Total Vermont MEP Child Count 2001-2011

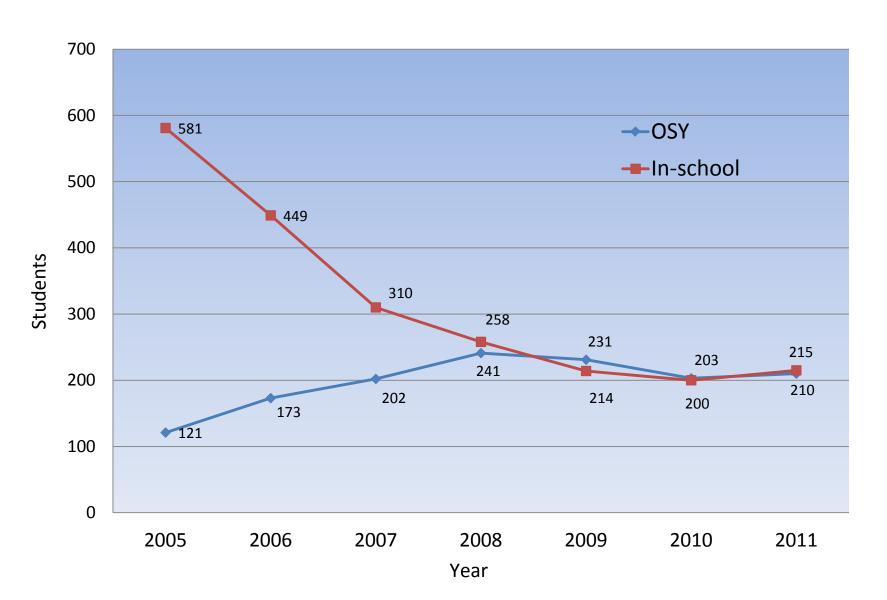


Year of Student Enrolment

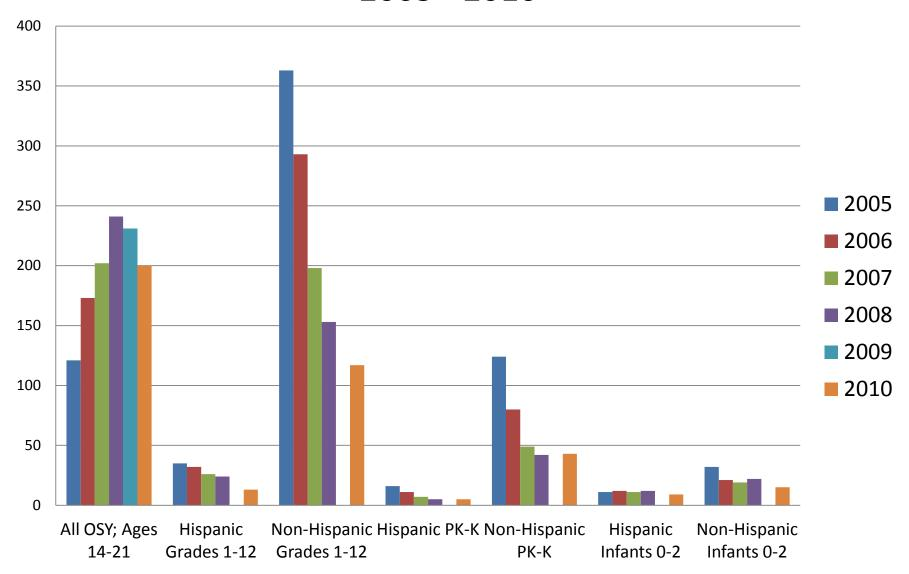
#### March 2010 Estimated Population Distribution of Vermont Migrant Farmworkers



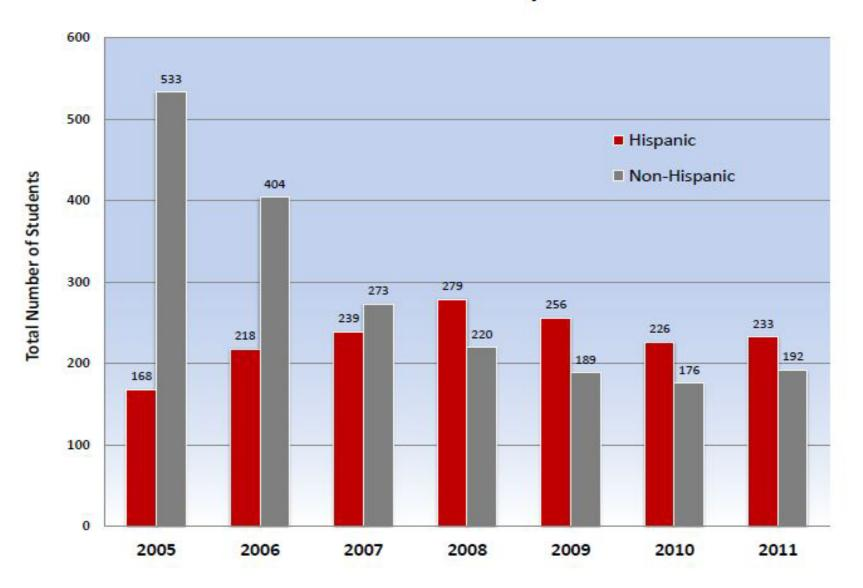
### MEP Student Classification 2005 – 2011 Out of School Youth vs. In-School



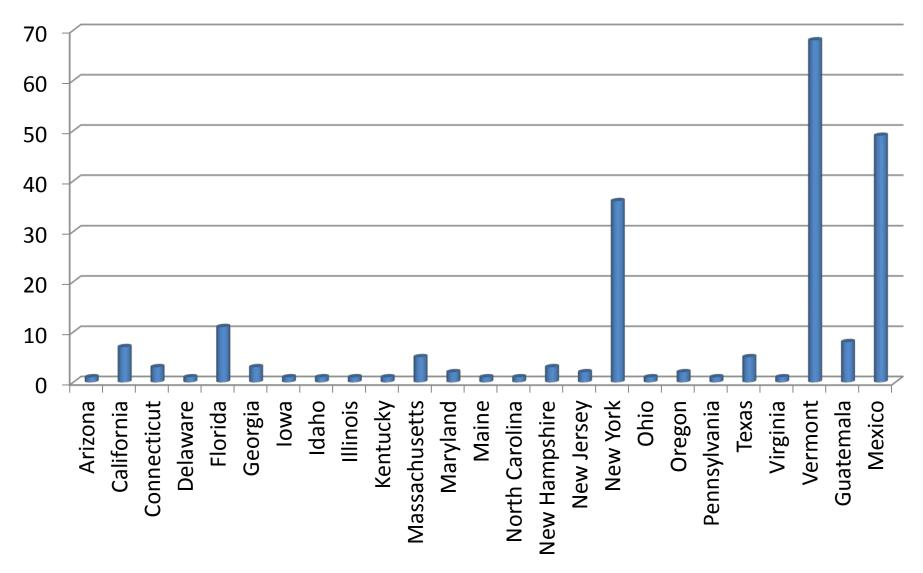
## Total MEP Students Statewide 2005 - 2010



### MEP Student Ethnicity 2005 - 2011



#### Where do VT MEP students move from?



<sup>\*</sup>Note moved 'from' signifies last qualifying move



## Vermont MEP General Population Data Out of School Youth (OSY)

- 97% originally come from Mexico, primarily from the states of:
  - Chiapas (39%)
  - Veracruz & Tabasco (16%)
  - Guerrero (12%)
  - Oaxaca (6%)
  - Other MX States (11%)
- Average level of education completed in home country is between 6-9<sup>th</sup> grade
- Approximately 9% of OSY's first language is an indigenous dialect
- 11% of OSY farmworkers are female



