

Dual Enrollment and Early College Programs

Presented to the Vermont State Board of Education Dr. Heather Bouchey, Deputy Secretary 11/15/17





Outline

- Description of Vermont's Dual Enrollment and Early College programs
- What do we know so far?
 - Participation rates
 - Equity in student participation
 - Links to postsecondary outcomes
- What are some current challenges?
- Concluding thoughts



Dual Enrollment

<u>Title 16 : Education</u>

Chapter 023 : Courses Of Study

Subchapter 002 : Flexible Pathways To Secondary School Completion § 944. Dual Enrollment Program

(a) Program creation. There is created a statewide Dual Enrollment Program to be a potential **component of a student's flexible pathway**. The Program shall include **college courses offered on the campus** of an accredited postsecondary institution and college courses offered by an accredited postsecondary institution **on the campus of a secondary school.** The Program **may include online college courses** or components.



Who can participate?

(1) A **Vermont resident** who has **completed grade 10** but has not received a high school diploma is eligible to participate in the Program if:

A) The student is enrolled in:

(I) a Vermont **public school**, including a Vermont career technical center;
(II) a public school in another state or an **approved independent school that is designated** as the public secondary school for the student's district of residence; or

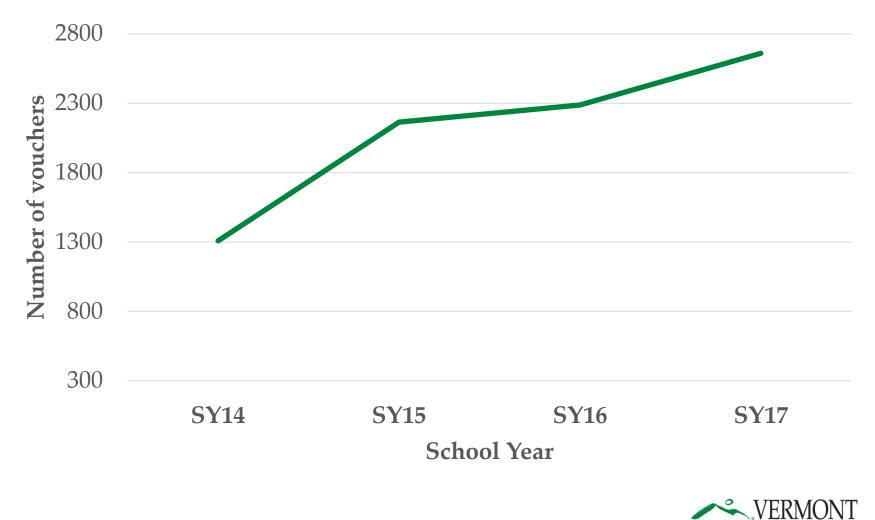
(III) an **approved independent school in Vermont to which the student's district of residence pays publicly funded tuition** on behalf of the student;

(ii) is assigned to a **public school through the High School Completion Program;** or

(iii) is a home study student;



Participation in DE has increased over time.



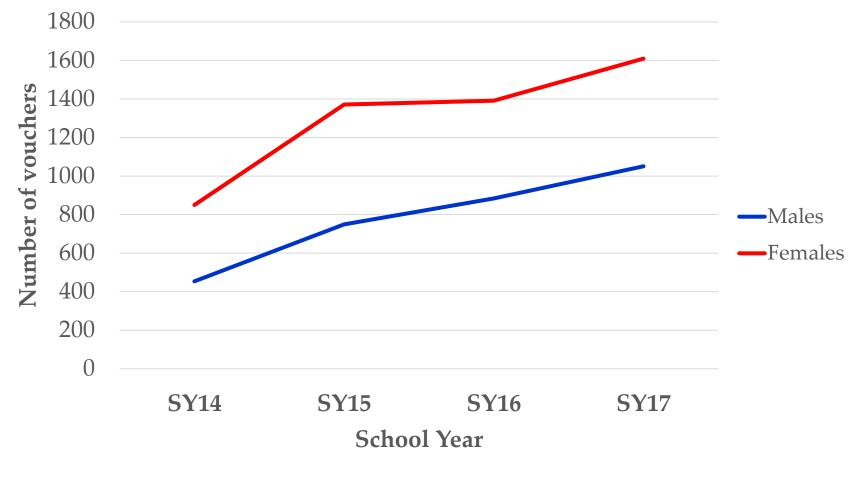
AGENCY OF EDUCATION

Equity: Participation by different student subgroups

- Gender
- FRL (Economic Disadvantage)
- Special Education (IEP)
- Race/ethnicity
- English Learner

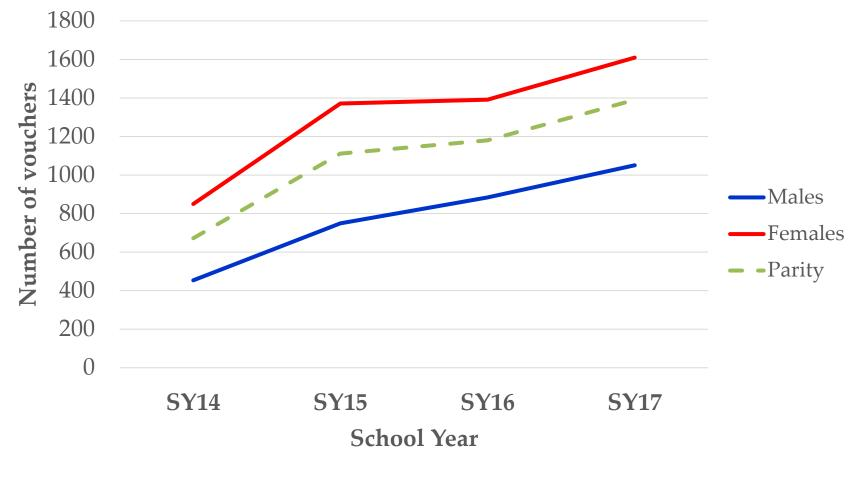


How many vouchers are used, by student gender?



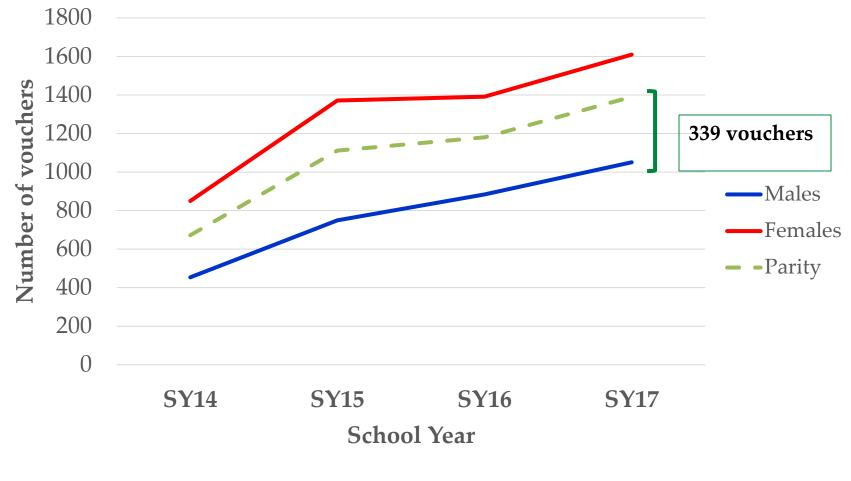


How many vouchers are used, by student gender?

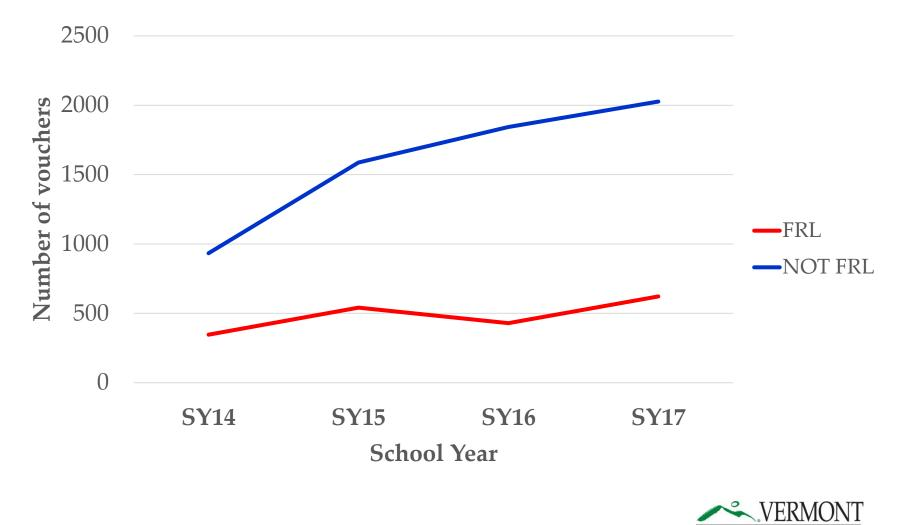




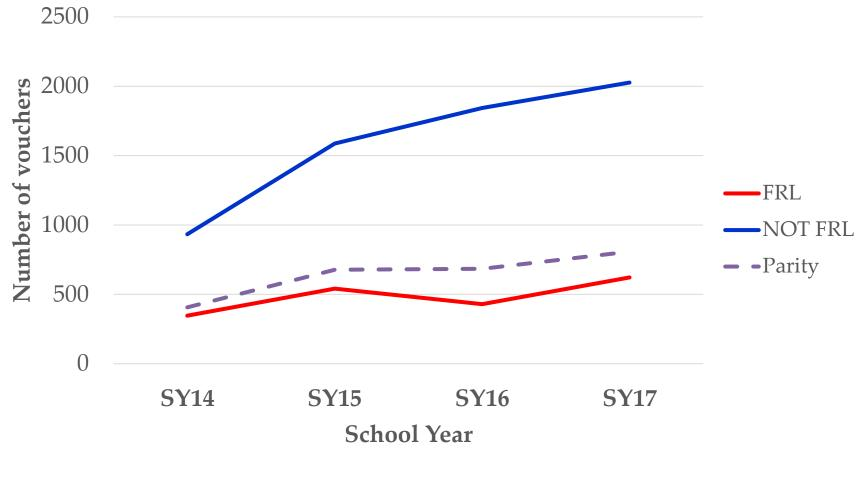
How many vouchers are used, by student gender?



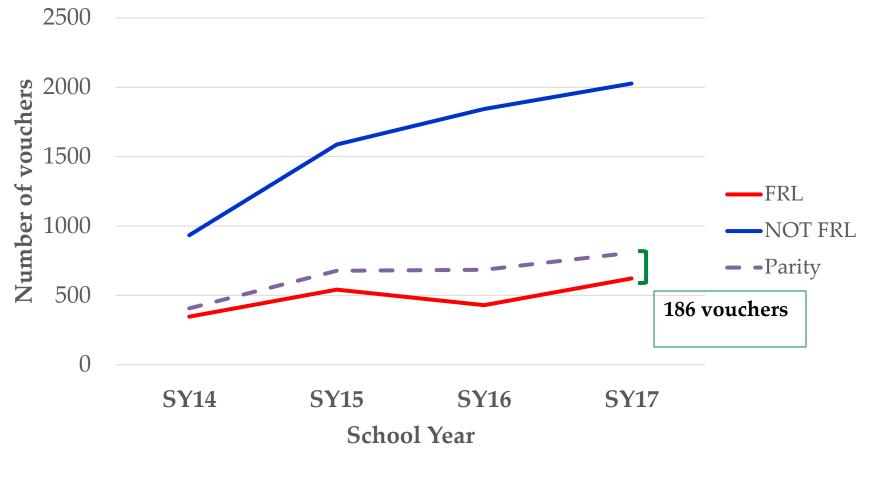




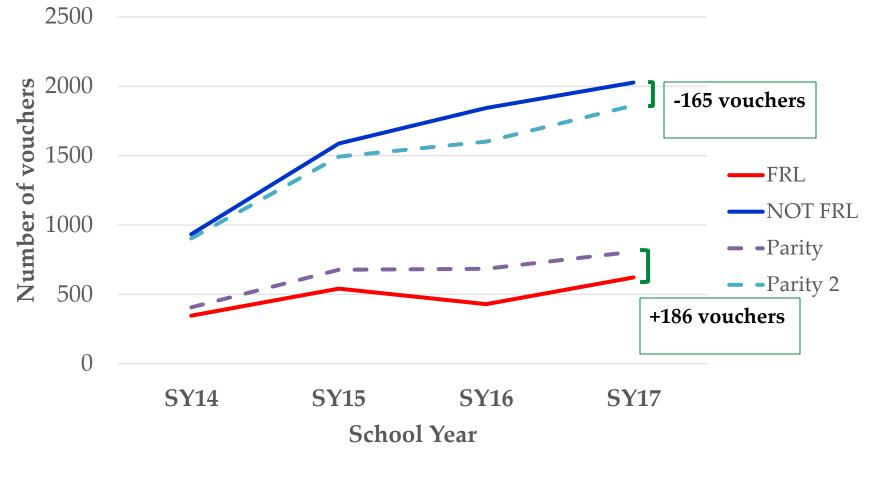
AGENCY OF EDUCATION





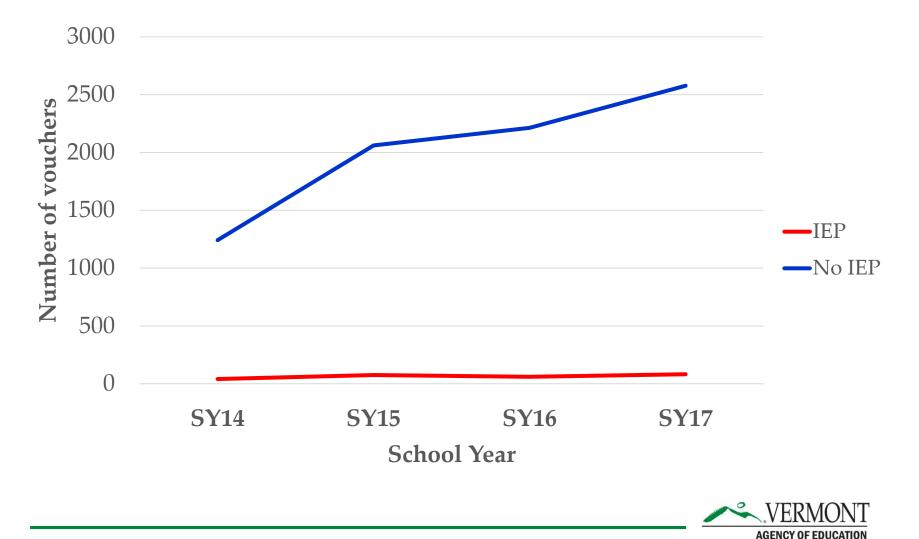




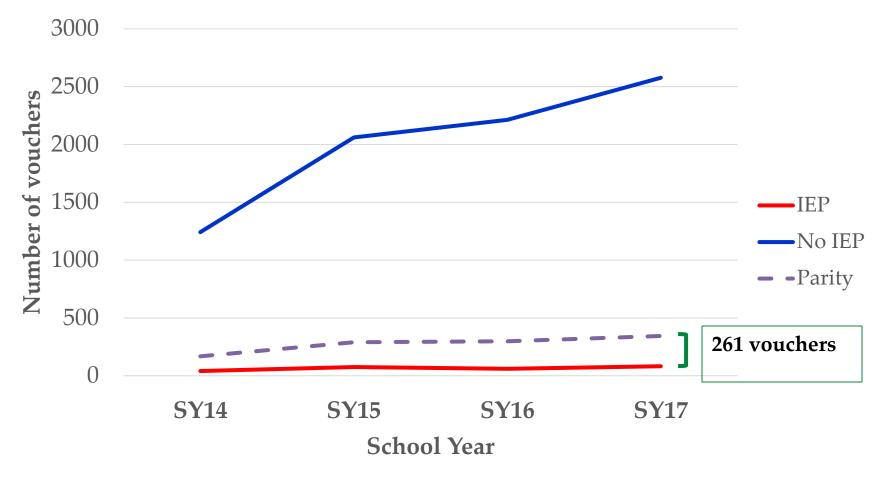




How many vouchers are used, by student IEP status?

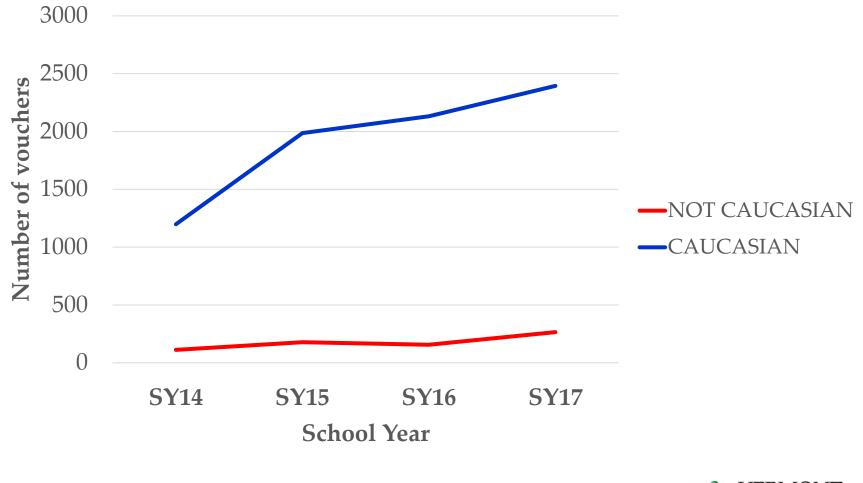


How many vouchers are used, by student IEP status?



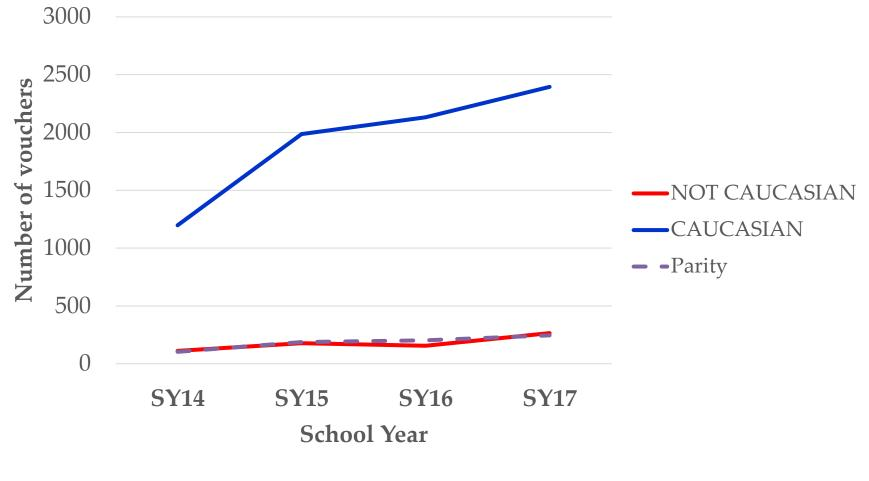


How many vouchers are used by students of color?



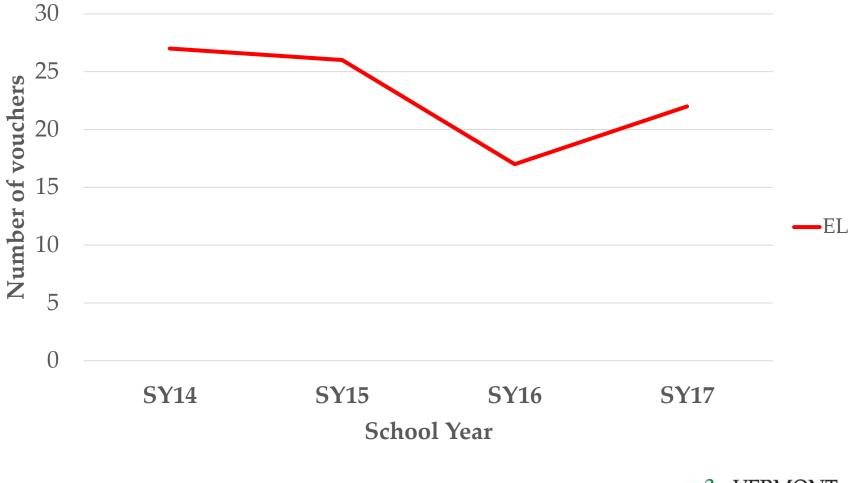


How many vouchers are used by students of color?



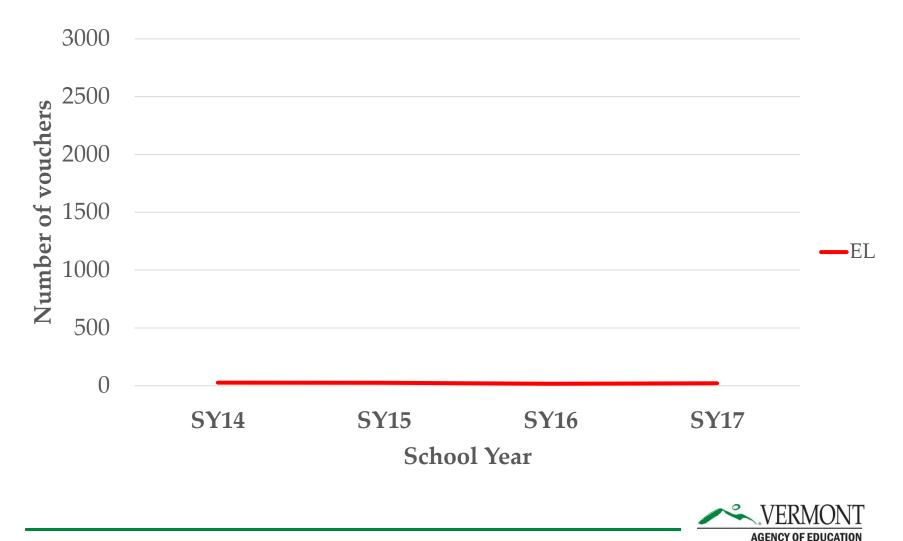


How many vouchers are used by students who qualify for EL services?





How many vouchers are used by students who qualify for EL services?



Equity: Participation by Geographic Region

See maps handout



Postsecondary Enrollment



How many students who participated in DE enrolled in postsecondary education?

<u>1ST SEMESTER IN</u> <u>DE</u>	<u>TOTAL #</u> <u>STUDENTS</u> <u>IN DE</u>	<u>% IN NSC¹</u>
SPRING13	184	69
SUMMER13	456	77
FALL13	248	73
SPRING14	488	75
SUMMER14	420	81
FALL14	665	77



How many of our total_students who enrolled in college had participated in DE?

			<u># (%) WHO</u>
<u>High School Grad</u>	TOTAL #		PARTICIPATED
<u>Year</u>	<u>grads</u>	<u># (%) in NSC¹</u>	<u>IN DE</u>
2013	6532	4227 (65%)	254 (6%)
2014	6403	4002 (63%)	582 (15%)
2015	6322	3876 (61%)	1103 (28%)



How many students who participated in DE enrolled in postsecondary education, by gender?

	<u>Male</u> Stude	E <u>NTS</u>	FEMALE STUDEN				
	TOTAL <u>#</u>	<u>% IN</u> <u>NSC</u>	<u>TOTAL</u> <u>#</u>	<u>% IN</u> <u>NSC</u>			
SPRING13	65	68	120	70			
SUMMER13	178	78	285	77			
FALL13	94	70	154	73			
SPRING14	157	71	342	77			
SUMMER14	157	78	254	82			
FALL14	220	76	413	81			



How many students who participated in DE enrolled in postsecondary education, by poverty index?

		DENTS LE FOR FRL	STUDENTS NOT ELIGIBLE FOR FRL					
		<u>% IN</u>			<u>% IN</u>			
	TOTAL #	<u>NSC</u>		TOTAL #	<u>NSC</u>			
SPRING13	42	67		140	71			
SUMMER13	101	72		352	78			
FALL13	68	74		173	72			
SPRING14	152	66		335	79			
SUMMER14	96	76		302	82			
FALL14	134	76		499	80			



Early College

- § 946. Early college
- (a) For each **grade 12 Vermont student** enrolled, the Secretary shall pay an amount equal to 87 percent of the base education amount to:
- (1) the Vermont Academy of Science and Technology (VAST); and
- (2) an early college program other than the VAST program that is developed and **operated or overseen by the University of Vermont, by one of the Vermont State Colleges, or by an accredited private postsecondary school located in Vermont** and that is approved for operation by the Secretary; provided, however, when making a payment under this subdivision (2), the Secretary shall not pay more than the tuition charged by the institution.
- (b) The Secretary shall make the payment pursuant to subsection (a) of this section directly to the postsecondary institution, which shall accept the amount as full payment of the student's tuition.



(c) **A student** on whose behalf the Secretary makes a payment pursuant to subsection (a) of this subsection:

(1) shall be **enrolled as a full-time student in the institution receiving** the payment for the academic year for which payment is made;

(2) **shall not be enrolled concurrently in a secondary school** operated by the student's district of residence or to which the district pays tuition on the student's behalf; and

(3) shall not be included in the average daily membership of any school district for the academic year for which payment is made; provided, however, that if more than five percent of the grade 12 students residing in a district enroll in an early college program, then the district may include the number of students in excess of five percent in its average daily membership; but further provided that a student in grade 12 enrolled in a college program shall be included in the percentage calculation only if, for the previous academic year, the student was enrolled in a school maintained by the district or was a student for whom the district paid tuition to a public or approved independent school.

(d) A postsecondary institution shall not accept a student into an early college program unless enrollment in an early college program was an **element of the student's personalized learning plan.** (Added 2017, No. 49, § 30, eff. May 23, 2017.)



Participation in Early College

	SY2014-	-2015					SY2015-	2016					SY2016-	2017				
	Fall	fem ale	mal e	Spring		mal e	Fall	fem ale	mal e	Spring		mal e	Fall	fem ale	mal e	Spring		mal e
Burlington College	Э	32	1			1	_	-	_			1	_	_	_	1 0		
Goddard College	-	_	_	-	_	_	2	2	-	1	1	-	2	2	-			
Norwich University	_	_	_	_	-	_	5	2	3	6	3	3	16	10	6			
Castleton State College	5	55	_	6	6	_	12	9	3	12	.9	3	18	15	3			
Johnson State College	20)19	1	19	18	1	34	29	5	34	29	5	29	17	12			
Lyndon State College	8	35	3	7	4	3	5	5	-	5	5	-	7	4	3			
CCV	56	547	9	54	45	9	63	51	12	63	51	12	112	.83	29			
Totals	92	2 78	14	89	75	14	121	98	23	125	101	24	184	131	53	-	_	



Equity and Early College

	SY15-16	Total	Eligible f	Eligible for		Eligible	for	SY16-17	Total	Eligible f	or	Total	Eligible f	for
	Fall	female	Free	Reduced	male	Free	Reduced	Fall	female	Free	Reduced	male	Free	Reduced
Burlington College	-	-	-	-	-	-	-	-	-	-	-	-	-	-
Goddard College	*	*	-	-	-	-	-	*	*	-	-	-	-	-
Norwich University	*	*	-	-	*	-	-	16	*	*	-	*	-	*
Castleton State College	12	*	*	-	*	*	-	18	15	*	*	*	-	-
Johnson State College	34	29	*	*	*	*	-	29	17	*	-	12	*	-
Lyndon State College	*	*	-	*	-	-	-	*	*	*	-	*	*	-
CCV	63	51	*	*	12	*	*	112	83	17	*	29	*	*
Totals	121	98	15	*	23	, · ·	• *	184	131	22	13	53	} *	



Current Challenges

- Integrating state-run program with Fast Forward (CTE) and adult ed HSCP
- Students miss out on capstones, senior year projects with Early College
- Equity issues
 regarding transportation,
 housing, fees.





Conclusions

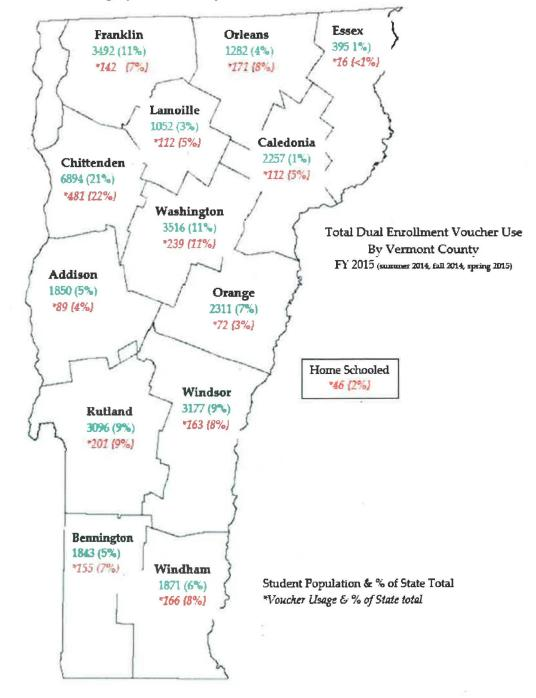
<u>DE</u>

- Increasing demand
- Increasing equity gaps: gender, economic disadvantage, special ed (compared to state proportions)
- Increasingly strong association with postsec enrollment
 EC
- Increasing demand (but much smaller numbers than DE)
- Gender gap, more pronounced than in DE, perhaps declining over time?
- Equity gap in terms of economic disadvantage (compared to state proportion)



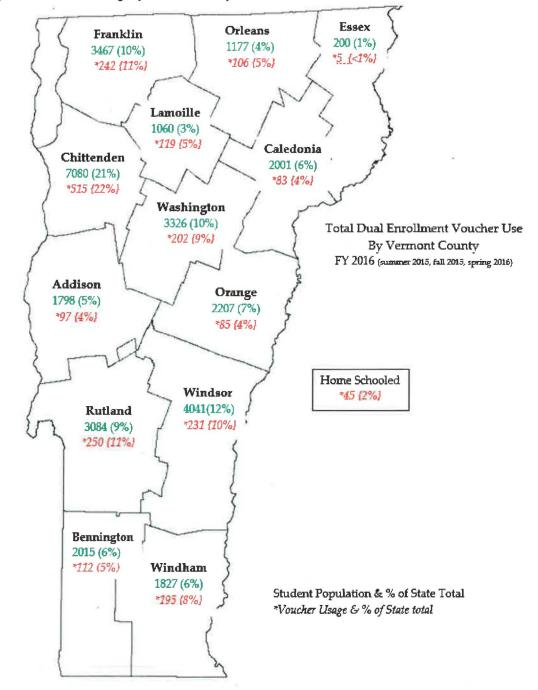
HIGH SCHOOL STUDENTS TAKE COLLEGE CLASSES **Questions?** COL EARN CREDITS Earn high school PLUS college credit at the san time, TUITIO FREE. Ope any pu **Students Get Ahead** priv SANTA BARBARA CITY COLLEGE With Dual Enrollment. home-sc stud Earn Both High School and College Credit has co Facebook STRENGTHENING COLLEGE & HIGH SCHOOL @SBCCDualEnrollment PARTNERSHIPS TO ACHIEVE EDUCATIONAL EQUITY IN COLLEGE CREDIT COMPLETION Serving 2,500+ high se students each semester 14 Career Technical & 11 AND COLLEGE & CAREER READINESS. Academic Departments Full schedule of course erings @ SBCC. ions of 48 courses @ local high schoo g the regular scho /ERMONT

AGENCY OF EDUCATION



Appendix 1 - Voucher Usage by Vermont County for FY 15





Appendix 2 – Voucher Usage by Vermont County for FY 16

